

PS-1223 12 Volt 2.3 AH

Rechargeable Sealed Lead Acid Battery



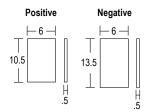
We've Got The Power.™






Terminals: (mm)

Pressure Contacts



Physical Dimensions: in (mm)





L: 7.17 (182) W: 0.94 (24) H: 2.40 (61) HT: 2.40 (61)

Tolerances are +/- 0.04 in. (+/- 1mm) and +/- 0.08 in. (+/- 2mm) for height dimensions. All data subject to change without notice.

Features

- Absorbent Glass Mat (AGM) technology for superior performance
- Valve regulated, spill proof construction allows safe operation in any position
- Power/volume ratio yielding unrivaled energy density
- Rugged impact resistant ABS case and cover (UL94-HB)
- Approved for transport by air. D.O.T., I.A.T.A., F.A.A. and C.A.B. certified
- U.L. recognized under file number MH 20845

Performance Specifications

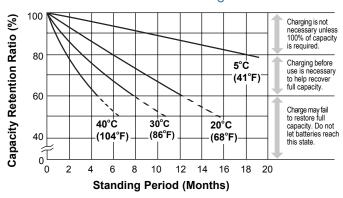
Nominal V	/oltage 12 volts (6 d	12 volts (6 cells)	
Nominal Capacity			
20-hr.	(115mA to 10.50 volts)) AH	
10-hr.	(225mA to 10.50 volts)	δAΗ	
5-hr.	(390mA to 10.20 volts)	δAΗ	
1-hr.	(1.38A to 9.00 volts)	3 AH	
15-min.	. (4.5A to 9.00 volts)	3 AH	
Approximate Weight		⁷ kg)	
Energy Density (20-hr. rate) 1.71 W-h/in3 (104.12 W-h/l)		/-h/l)	
Specific Energy (20-hr. rate)		/kg)	
Internal Resistance (approx.) This battery is protected by a bimetal circuit breaker. If the current discharge temperature rises above design limits the breaker is activated			
Max Discharge Current (7 Min.)		eres	
Max Short-Duration Discharge Current (10 Sec.) n/a - battery is fused			
Shelf Life (% of nominal capacity at 68°F (20°C)			
1 Mont	th	97%	
3 Mont	ths	91%	
6 Mont	ths	83%	
Operating	Temperature Range		
Charge	e15°F (-10°C) to 105°F (4	0°C)	
Dischar	rge15°F (-10°C) to 105°F (4	0°C)	
Case			

Power-Sonic Chargers PSC-12300A-C with 034055 charger cord w/

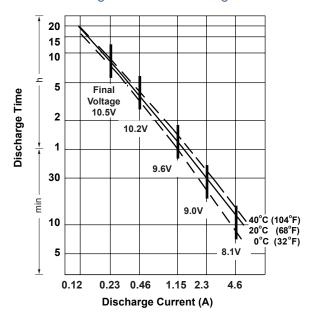
camcorder clip (sold separately)



Shelf Life & Storage



Discharge Time vs. Discharge Current



Charging

Cycle Applications: Limit initial current to 690mA. Charge until battery voltage (under charge) reaches 14.4 to 14.7 volts at 68°F (20°C). Hold at 14.4 to 14.7 volts until current drops to under 23mA. Battery is fully charged under these conditions, and charger should be disconnected or switched to "float" voltage.

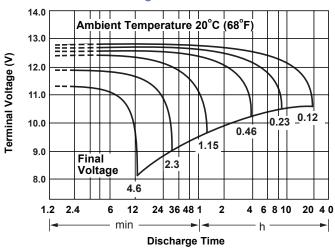
"Float" or "Stand-By" Service: Hold battery across constant voltage source of 13.5 to 13.8 volts continuously. When held at this voltage, the battery will seek its own current level and maintain itself in a fully charged condition.

Note: Due to the self-discharge characteristics of this type of battery, it is imperative that they be charged within 6 months of storage, otherwise permanent loss of capacity might occur as a result of sulfation.

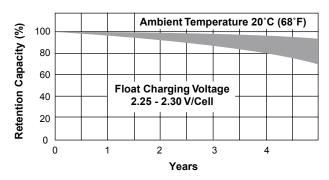
Chargers

Power-Sonic offers a wide range of chargers suitable for batteries up to 100AH. Please refer to the Charger Selection Guide in our specification sheets for "C-Series Switch Mode Chargers" and "Transformer Type A and F Series". Please contact our Technical department for advice if you have difficulty in locating suitable models.

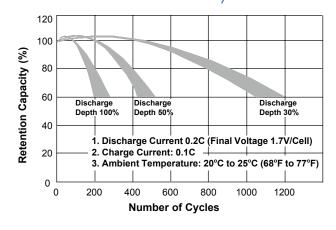
Discharge Characteristics



Life Characteristics in Stand-By Use



Life Characteristics in Cyclic Use



Further Information

Please refer to our website www.power-sonic.com for a complete range of useful downloads, such as product catalogs, material safety data sheets (MSDS), ISO certification, etc..

Contact Information www.power-sonic.com INTERNATIONAL SALES DOMESTIC SALES CUSTOMER SERVICE **TECHNICAL SUPPORT** Tel: +1-619-661-2030 Tel: +1-650-364-5001 Tel: +1-619-661-2020 Tel: +1-619-661-2020 Fax: +1-619-661-3650 Fax: +1-619-661-3648 Fax: +1-619-661-3648 Fax: +1-650-366-3662 international-sales@power-sonic.com national-sales@power-sonic.com customer-service@power-sonic.com support@power-sonic.com

CORPORATE OFFICE • 7550 Panasonic Way • San Diego, CA 92154 • USA • Tel: +1-619-661-2020 • Fax: +1-619-661-3650